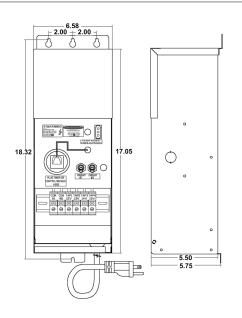
# EMT-600-SSH

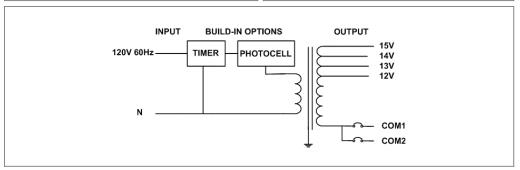
## **Magnetic Dimmable**

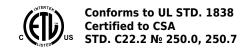
Outdoor Stainless Steel Enclosure

Multi Tap: 12-15VAC
Total Wattage: 600W max
Input Voltage: 120V 60Hz









#### Transformer

Dimmable with any LV magnetic dimmer as long as you cover dimmer's min load.

Temperature class B(130°C) Input leads: Line cord Output leads: Terminal Block

Magnetic manually reset secondary breaker 25A per circuit

Timer and photocell build in options

## Housing

The actual transformer 600W is encapsulated in the enclosure

The enclosure is Stainless Steel, NEMA 3R rated

Wiring compartment has 6 knockouts sizes for 3/8 inch screw cable

connectors

Enclosure Temperature does not exceed 75  $^{\circ}\text{C}$  at 45  $^{\circ}\text{C}$  ambient and fully

loaded

Dimensions (inch): H = 18.95, W = 6.58, D = 5.75

Weight (LBs): 27

### **Electrical Parameters**

120V 60Hz	
5A	
12/ 13.2/ 14/ 15.2VAC	
11.3/ 12.5/ 13.1/ 14.4VAC	
600W	Max. per circuit: <b>300W</b>
25/ 23/ 21/ 20	A per circuit.
93%	
4%	
	5A 12/ 13.2/ 14/ 1 11.3/ 12.5/ 13 600W